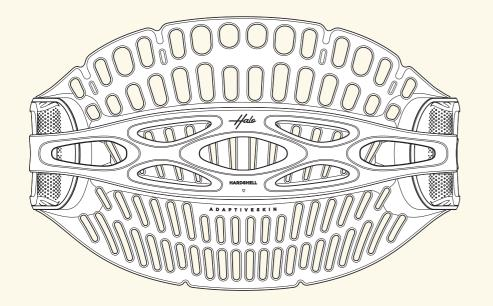




SPARE PARTS

HALO HARNESS

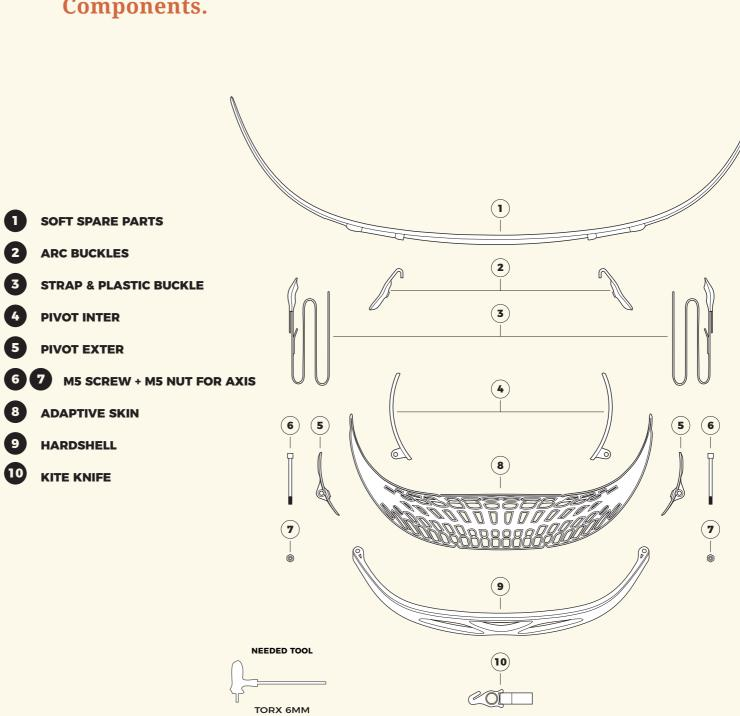
Components.



A PRODUCT IS AS DURABLE AS THE LEAST DURABLE OF ITS PARTS.

In order to reduce our carbon footprint and offer a better service to our customers, the HALO is assembled in different parts that are not stitched or glued, therefore they are easily replaceable.

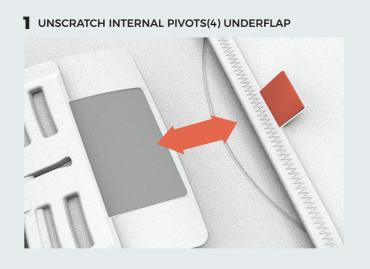
We will stock spare-parts and will be able to replace any part in case of a manufacturing defect. We will also offer the spare-parts to sell if a customer just wants to change.




SPARE PARTS

HALO HARNESS

How to dismount the Halo.



4 REMOVE WEBBINGS(3) FROM BUCKLES(2)




7 SPLIT PARTS



2 REMOVE INTERNAL PIVOTS(4) FROM SOFT NEO(1)




5 REMOVE WEBBINGS(3) FROM ADAPTIVE SKIN




8 CHANGE THE SPECIFIC PIECE



3 REMOVE WEBBINGS(3) FROM BUCKLES(2)



6 UNSCREW THE SST SCREW(6)

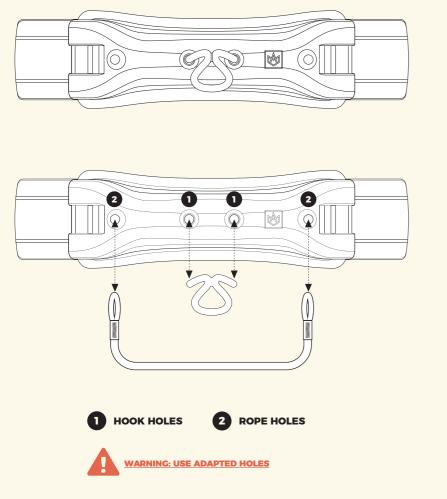


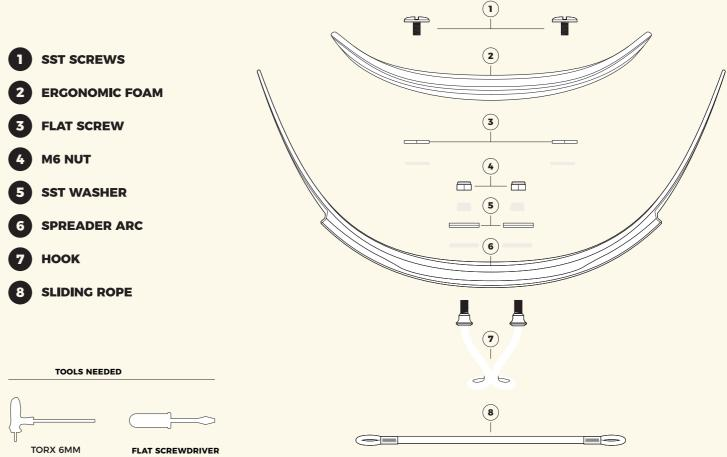


HALO HARNESS

Components.

(or a room)






SPREADERBAR

HALO HARNESS

How to dismount the Halo.

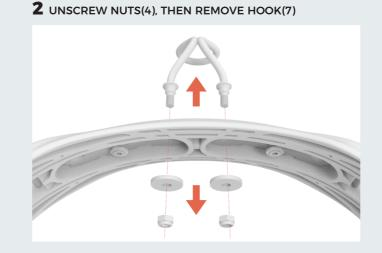


4 PASS LOOPS AROUND FLATSCREWS(3)




7 SCREW SST SCREWS(1), WITH THE FOAM(2)






5 UNSCREW FLATSCREWS(3) IF NEEDED



8 CHECK EVERYTHING IS LOCKED







9 ENJOY



6 THEN SCREW FLATSCREW(3) TO LOCK THE ROPE(8)

3 PASS THE ADAPTED ROPE(8) THROUGH THE SPREADER

SIZECHART

Harness & spreaderbar.

OUR EXTENSIVE EXPERIENCE IN HARNESS MANUFACTURING ALLOWED US TO DEVELOP THE HALO SIZING JUST RIGHT.

In order to offer the best experience to all our customers, we have added two sizes: S+ and M+. These two new sizes are the exact same harnesses as the standard S and M, except there are equipped with a longer spreaderbar.

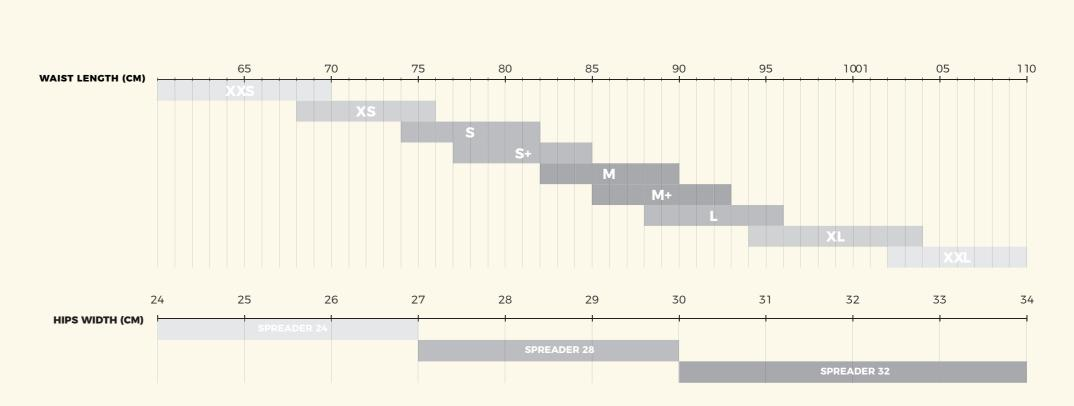
	0		2	
RIDER	WAIST LENGTH	HARNESS	WAIST WIDTH	SPREADER
XXS	62-70	XXS	24-27	24
XS	68-76	XS	24-27	24
S	74-82	S	24-27	24
S+	77-85	S	28-30	28
М	82-90	М	28-30	28
M+	85-93	М	31-34	32
L	88-96	L	31-34	32
XL	94-104	XL	31-34	32
XXL	102-114	XXL	31-34	32

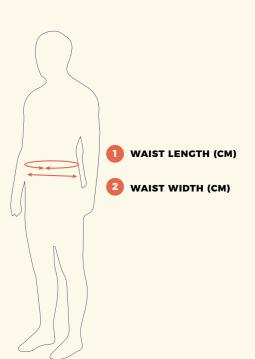
Why?

The body can take two different shapes:

- A rounder shape (someone with a big belly)
- A more oval shape (someone with larger hips)

For the same waist girth, we can then have two completely different morphologies. By integrating longer spreaderbar, the S+ and M+ harnesses are made for people with larger hips.







HALO ADAPTIVE SKIN

DETAILS

REF.	22222-5004
SIZING.	XS-S-M-L-XL
COLORS.	BLACK



HALO **PIVOT INTER** (X1)

D	E	TA	LS	;	
_					

0

DETAILS

REF.

SIZING.

COLORS.

REF.	22222-5006
SIZING.	UNIQUE
COLORS.	BLACK

ARC SPREADERBAR

22232-4001

BLACK

24CM - 28CM - 32CM

(XS-S) - (M-L) - (XL-XXL)



HALO HARDSHELL

DETAILS		
REF.	22222-5004	
SIZING.	XS-S-M-L-XL	
COLORS.	BLACK	



ACCESSORIES

HALO SOFT SPAREPART		
DETAILS		
REF.	22222-5003	
SIZING.	UNIQUE	
COLORS.	BLACK	



HALO **PIVOT EXTER** (x1)

DETAILS		
REF.	22222-5006	
SIZING.	UNIQUE	
COLORS.	BLACK	



8

DETAILS		
REF.	22222-5008	
SIZING.	UNIQUE	
COLORS.	SST	



ARC SST HOOK (x1)

DETAILS		
REF.	22232-4003	
SIZING.	UNIQUE	
COLORS.	SST	

 \bigotimes

7



ARC **SLIDING ROPE**

DETAILS REF.

REF.	22232-4002
SIZING.	24CM - 28CM - 32CM
	(XS-S) - (M-L) - (XL-XXL)
COLORS.	BLACK



HALO **STRAP** & **Plastic Buckle**

DETAILS

REF.	22222-5007
SIZING.	UNIQUE
COLORS.	BLACK



KITE **KNIFE**

ETAILS	
EF.	22232-5001
ZING.	UNIQUE
OLORS.	RED



ARC **BUCKLES** (x2)

DETAILS

REF.	22232-4004
SIZING.	UNIQUE
COLORS.	BLACK



Everything without anything.



F-ONE SAS

ZAC de la Méditerranée | Tél. +33 (0) 4 67 99 51 16
 170, Route de la Foire
 Fax. +33 (0) 4 67 99 61

 34470 PÉROLS - FRANCE
 WWW.MANERA.COM

Fax. +33 (0) 4 67 99 61 93

